

# **AP6050DN&AP6150DN**

# **Product Description**

Issue 01

Date 2016-05-31



#### Copyright © Huawei Technologies Co., Ltd. 2016. All rights reserved.

No part of this document may be reproduced or transmitted in any form or by any means without prior written consent of Huawei Technologies Co., Ltd.

#### **Trademarks and Permissions**



HUAWEI and other Huawei trademarks are trademarks of Huawei Technologies Co., Ltd.

All other trademarks and trade names mentioned in this document are the property of their respective holders.

#### **Notice**

The purchased products, services and features are stipulated by the contract made between Huawei and the customer. All or part of the products, services and features described in this document may not be within the purchase scope or the usage scope. Unless otherwise specified in the contract, all statements, information, and recommendations in this document are provided "AS IS" without warranties, guarantees or representations of any kind, either express or implied.

The information in this document is subject to change without notice. Every effort has been made in the preparation of this document to ensure accuracy of the contents, but all statements, information, and recommendations in this document do not constitute a warranty of any kind, express or implied.

#### Huawei Technologies Co., Ltd.

Address: Huawei Industrial Base

Bantian, Longgang Shenzhen 518129

People's Republic of China

Website: http://e.huawei.com

# **About This Document**

#### **Intended Audience**

This document describes the positioning, characteristics, hardware structure, product features, and technical specifications of the AP.

This document helps you understand the characteristics and features of the AP.

This document is intended for:

- Network planning engineers
- Hardware installation engineers
- Commissioning engineer
- Data configuration engineers
- On-site maintenance engineers
- Network monitoring engineers
- System maintenance engineers

# **Symbol Conventions**

The symbols that may be found in this document are defined as follows.

Symbol	Description
<b>DANGER</b>	Indicates an imminently hazardous situation which, if not avoided, will result in death or serious injury.
<b>MARNING</b>	Indicates a potentially hazardous situation which, if not avoided, could result in death or serious injury.
<b>A</b> CAUTION	Indicates a potentially hazardous situation which, if not avoided, may result in minor or moderate injury.
⚠ NOTICE	Indicates a potentially hazardous situation which, if not avoided, could result in equipment damage, data loss, performance deterioration, or unanticipated results.
	NOTICE is used to address practices not

Symbol	Description	
	related to personal injury.	
□ NOTE	Calls attention to important information, best practices and tips.	
	NOTE is used to address information not related to personal injury, equipment damage, and environment deterioration.	

# **Change History**

Changes between document issues are cumulative. The latest document issue contains all the changes made in previous issues.

#### Changes in Issue 02 (2016-07-22)

This version has the following updates:

The following information is modified:

- 5.1 Basic Specifications
- 5.2 Radio Specifications

## Changes in Issue 01 (2016-05-31)

This is the initial commercial release.

# **Contents**

About This Document	11
1 Product Positioning and Characteristics	1
1.1 Product Positioning	
1.2 Product Characteristics	
2 Hardware Structure	8
2.1 AP6050DN	
2.2 AP6150DN	11
3 Product Features (in Fat AP and Fit AP Modes)	15
3.1 WLAN Features	15
3.2 Network Features	16
3.3 QoS Features	16
3.4 Security Features	16
3.5 Maintenance Features	17
3.6 BYOD	17
3.7 Locating Service	18
3.8 Spectrum Analysis	18
4 Product Features (in Cloud-based Management Mode)	19
5 Technical Specifications	22
5.1 Basic Specifications	22
5.2 Radio Specifications	23
5.3 Standards Compliance	29

# Product Positioning and Characteristics

# 1.1 Product Positioning

Table 1-1 Product positioning

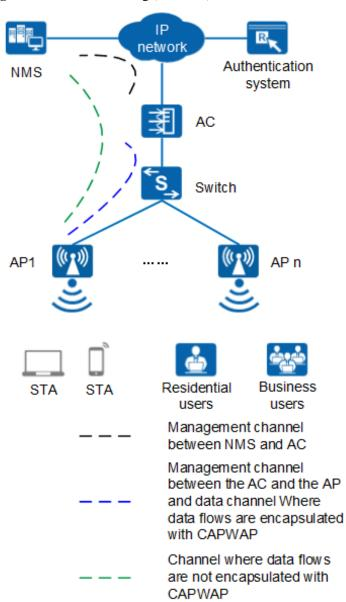
Product Model	Frequency Band	IEEE Standards Compliance	Positioning	Usage Scenario
AP6050DN AP6150DN	Dual band:  • 2.4 GHz  • 5 GHz  The AP6050DN and AP6150DN can provide services simultaneously on the 2.4 GHz and 5 GHz frequency bands to support more access users.	IEEE 802.11a/b/g/n/a c/ac wave2	The AP6050DN and AP6150DN are the next-generation technology-lead ing APs. They support 4SU-3MU MU-MIMO and feature high reliability, high security, simple network deployment, automatic AC discovery and configuration, and real-time management and maintenance. In compliance with IEEE 802.11ac, the AP6050DN and AP6150DN support a theoretical rate of up to 2.33 Gbit/s, greatly	The AP6050DN and AP6150DN provide highest-quality wireless services for mobile office, high-density scenarios, elementary education, and higher education. They provide flexible distribution options in different environments.

Product Model	Frequency Band	IEEE Standards Compliance	Positioning	Usage Scenario
			improving user experience.	

The AP6050DN and AP6150DN can work as a Fat AP, Fit AP, or cloud AP. The AP can switch flexibly among three working modes based on the network plan.

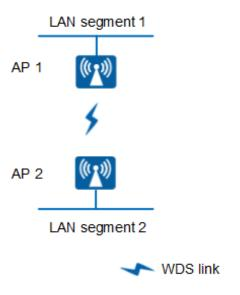
Typical networking modes are as follows:

Figure 1-1 Fit AP networking (AP mode)

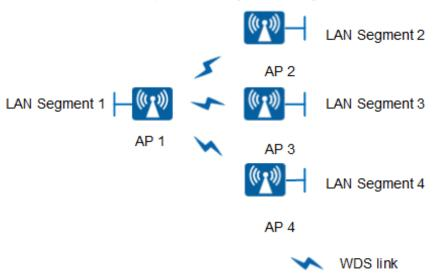


In this networking, the AP functions as a Fit AP. The AC is responsible for user access, AP go-online, AP management, authentication, routing, security, and QoS. Huawei products that provide the AC function include the AC6605, AC6005, ACU2 (with S7700, S9700, or S12700), S5720HI, S7700 (with X series board), S9700 (with X series board), and S12700 (with X series board).

Figure 1-2 Fit AP networking (WDS mode: point-to-point)

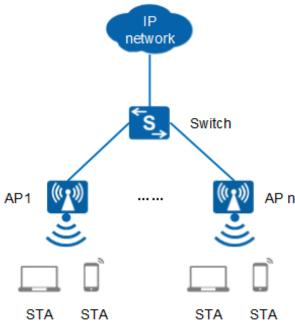


**Figure 1-3** Fit AP networking (WDS mode: point-to-multipoint)



In this networking, the AP connects two or more independently wired or wireless LANs through wireless links to construct a network on which users can exchange data. In Wireless Distribution System (WDS) mode, the AP supports point-to-point (P2P) and point-to-multipoint (P2MP) networking modes. Supporting 5 GHz and 2.4 GHz frequency bands, the AP can implement wireless bridging and access functions.

Figure 1-4 Fat AP networking



In this networking, the device functions as a Fat AP to implement functions such as user access, authentication, data security, service forwarding, and QoS.

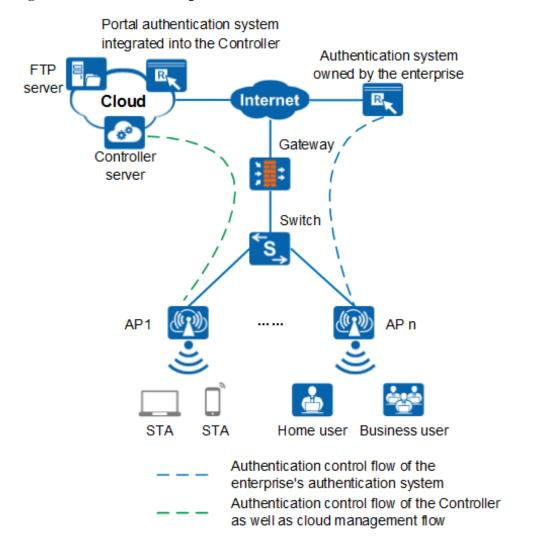


Figure 1-5 Cloud AP networking

In this networking, the device functions as a cloud AP and works with the Agile Controller-Cloud Manager on the same cloud for user access, AP online, authentication, routing, AP management, security, and QoS. An enterprise can choose to use the Portal authentication server integrated in the Agile Controller-Cloud Manager or the authentication server deployed by itself.

# 1.2 Product Characteristics

Product Characteristics	Description
High-speed and reliable wireless access	<ul> <li>Compatibility with IEEE 802.11a/b/g/n/ac/ac wave 2.</li> <li>Supports 4SU-3MU MU-MIMO and a rate up to 2.33 Gbit/s.</li> <li>Supports a rate of up to 600 Mbit/s at 2.4 GHz frequency band.</li> <li>Supports a rate of up to 1.73 Gbit/s at 5 GHz frequency band.</li> </ul>

Product Characteristics	Description
	Supports link aggregation of dual Ethernet ports.
	• Supports Wi-Fi Multimedia (WMM) and priority mapping on the air interface and wired interface.
	Supports wired link integrity check.
	Supports load balancing.
	Supports roaming without service interruption in Fit AP mode.
	Supports AC dual-link backup in Fit AP mode.
	Supports beamforming.
	• Provides a latest 802.11ac Wave 2 chip with higher performance and wider coverage.
	Uses a metal shell and heat dissipation design to ensure high reliability.
Comprehensive user access control	Supports access control lists (ACLs) and implements user access control based on the user group policy.
capability	Provides fine-grained bandwidth management for each user.
	Supports user isolation policies.
	Supports unified authentication on the AC in Fit AP mode.
	• Identifies the device type according to the organizationally unique identifier (OUI) in the MAC address, user agent (UA) information in an HTTP packet, and DHCP options in Fit AP mode.
	The RADIUS server delivers packet forwarding, security, and QoS policies according to the device type carried in the RADIUS authentication and accounting packets in Fit AP mode.
High network	Open system authentication
security	WEP authentication/encryption
	WPA/WPA2-PSK authentication and encryption
	WPA/WPA2-802.1x authentication and encryption
	Wireless intrusion detection system (WIDS) and wireless intrusion prevention system (WIPS), including rogue device detection and countermeasure, attack detection and dynamic blacklist, and STA/AP blacklist and whitelist
Flexible networking and	Provides flexible networking capabilities and applies to various application scenarios.
environment adaptability	Has strong environment adaptability. The AP can automatically select the transmission rates, channels, and transmit power to adapt to various radio environments and avoid interference in real time.
	Adjusts bandwidth allocation based on the user quantity and environment to improve user experience.
	The AP6050DN supports the MIMO antenna system equipped with built-in dual-band omnidirectional antennas.
	The AP6150DN supports the MIMO antenna system equipped with external dual-band omnidirectional antennas.

Product Characteristics	Description
	Works in Fit AP mode to identify interference sources such as baby monitors, Bluetooth devices, digital cordless phones (at 2.4 GHz frequency band only), wireless audio transmitters (at both the 2.4 GHz and 5 GHz frequency bands), wireless game controllers, and microwaves, and works together with eSight to locate interference sources and display spectrums.
Easy device management and	Works in Fit AP mode to support automatic going-online, configuration loading, and plug-and-play (PnP).
maintenance	Supports batch upgrade.
	Works in Fat AP mode to support HTTP or HTTPS login to the web platform to achieve local management and maintenance.
	Allows real-time monitoring on the network management system (NMS) to facilitate remote configuration and fast fault location.
	Supports the Link Layer Discovery Protocol (LLDP) to implement automatic link discovery and obtain the network topology.

# 2 Hardware Structure

## 2.1 AP6050DN

#### **Appearance**

Figure 2-1 shows the appearance of the AP.

MOTE

The actual device appearance may be different from the following device appearance, but these differences will not affect device functions.

Figure 2-1 AP6050DN appearance



#### **Port**

The following figure shows ports on the AP6050DN.




Figure 2-2 AP6050DN ports

As shown in Figure 2-2, each port can be described as follows:

- 1. Default button: restores factory settings if you hold down the button more than 3 seconds.
- 2. USB port: connects to a USB flash drive to extend the storage space of the AP, and provides a maximum of 2.5 W power.
- 3. Console port: connects to the maintenance terminal for AP configuration and management.
- 4. Ground screw: connects the AP to a ground cable.
- 5. GE1: 10/100/1000M port used to connect to the wired Ethernet.
- 6. GE0/PoE: 10/100/1000M port used to connect to the wired Ethernet. The port can connect to a PoE power supply to provide power for APs.
- 7. Input port for 12 V DC power supply.
- 8. Lock port: protects the AP against theft.

#### **LED Indicators**

#### MOTE

Indicator colors may vary slightly at different temperature.

Type	Color	Status	Description
Default status after power-on	Green	Steady on	The AP is just powered on and the software is not started yet.
Software startup status	Green	Steady on after blinking once	After the system is reset and starts uploading the software, the indicator blinks

Type	Color	Status	Description
			green once. Until the software is uploaded and started, the indicator remains steady green.
Running status	Green	Blinking once every 2s (0.5 Hz)	<ul> <li>The system is running properly, the Ethernet connection is normal, and STAs are associated with the AP.</li> <li>The system enters the Uboot CLI.</li> </ul>
		Blinking once every 5s (0.2 Hz)	The system is running properly, the Ethernet connection is normal, and no STA is associated with the AP. The system is in low power consumption state.
Alarm	Green	Blinking once every 0.25s (4 Hz)	<ul> <li>The software is being upgraded.</li> <li>After the software is loaded and started, the AP requests to go online if it works in Fit AP or cloud-based management mode. The indicator remains in this state before the AP successfully goes online (CAPWAP link setup).</li> <li>The AP works in Fit AP or cloud-based management mode and fails to go online</li> </ul>

Туре	Color	Status	Description
			(CAPWAP link disconnection).
Fault	Red	Steady on	A fault that affects services has occurred, such as a DRAM detection failure or system software loading failure. The fault cannot be automatically rectified and must be rectified manually.

# 2.2 AP6150DN

## Appearance

Figure 2-3 shows the appearance of the AP.



The actual device appearance may be different from the following device appearance, but these differences will not affect device functions.

The state of the s

Figure 2-3 AP6150DN appearance

#### Port

The following figure shows ports on the AP6150DN.




Figure 2-4 AP6150DN ports

As shown in Figure 2-4, each port can be described as follows:

- 1. Default button: restores factory settings if you hold down the button more than 3 seconds.
- 2. USB port: connects to a USB flash drive to extend the storage space of the AP, and provides a maximum of 2.5 W power.
- 3. Console port: connects to the maintenance terminal for AP configuration and management.
- 4. Ground screw: connects the AP to a ground cable.
- 5. GE1: 10/100/1000M port used to connect to the wired Ethernet.
- 6. GE0/PoE: 10/100/1000M port used to connect to the wired Ethernet. The port can connect to a PoE power supply to provide power for APs.
- 7. Input port for 12 V DC power supply.
- 8. Lock port: protects the AP against theft.
- 9. Antenna port: connects to an external antenna for transmitting and receiving service signals.

#### **LED Indicators**

#### M NOTE

Indicator colors may vary slightly at different temperature.

Type	Color	Status	Description
Default status after power-on	Green	Steady on	The AP is just powered on and the software is not started yet.
Software startup status	Green	Steady on after blinking once	After the system is reset and starts uploading the software, the indicator blinks green once. Until the software is uploaded and started, the indicator remains steady green.
Running status	Green	Blinking once every 2s (0.5 Hz)	<ul> <li>The system is running properly, the Ethernet connection is normal, and STAs are associated with the AP.</li> <li>The system enters the Uboot CLI.</li> </ul>

Туре	Color	Status	Description
		Blinking once every 5s (0.2 Hz)	The system is running properly, the Ethernet connection is normal, and no STA is associated with the AP. The system is in low power consumption state.
Alarm	Green	Blinking once every 0.25s (4 Hz)	<ul> <li>The software is being upgraded.</li> <li>After the software is loaded and started, the AP requests to go online if it works in Fit AP or cloud-based management mode. The indicator remains in this state before the AP successfully goes online (CAPWAP link setup).</li> <li>The AP works in Fit AP or cloud-based management mode and fails to go online (CAPWAP link disconnection).</li> </ul>
Fault	Red	Steady on	A fault that affects services has occurred, such as a DRAM detection failure or system software loading failure. The fault cannot be automatically rectified and must be rectified manually.

# Product Features (in Fat AP and Fit AP Modes)

#### 3.1 WLAN Features

WLAN features supported by the AP are as follows:

- Compliance with IEEE 802.11a/b/g/n/ac/ac Wave 2
- Maximum rate of 2.33 Gbit/s
- Maximum ratio combining (MRC)
- Space time block code (STBC)
- Beamforming
- MU-MIMO
- Low-density parity-check (LDPC)
- Maximum-likelihood detection (MLD)
- Frame aggregation, including A-MPDU (Tx/Rx) and A-MSDU (Rx only)
- 802.11 dynamic frequency selection (DFS)
- Short guard interval (GI) in 20 MHz, 40 MHz, 80 MHz, 160 MHz, and 80+80 MHz modes
- Priority mapping and packet scheduling based on a Wi-Fi Multimedia (WMM) profile to implement priority-based data processing and forwarding
- Automatic and manual rate adjustment
- WLAN channel management and channel rate adjustment

#### **□** NOTE

For details about WLAN channel management, see the Country Code & Channel Compliance Table.

- Automatic channel scanning and interference avoidance
- Service set identifier (SSID) hiding
- Signal sustain technology (SST)
- Unscheduled automatic power save delivery (U-APSD)
- Control and Provisioning of Wireless Access Points (CAPWAP) in Fit AP mode
- Automatic login in Fit AP mode
- Extended Service Set (ESS) in Fit AP mode
- Wireless distribution system (WDS) in Fit AP mode

Multi-user CAC

#### 3.2 Network Features

Network features supported by the AP are as follows:

- Compliance with IEEE 802.3u
- Auto-negotiation of the rate and duplex mode and automatic switchover between the Media Dependent Interface (MDI) and Media Dependent Interface Crossover (MDI-X)
- Compliance with IEEE 802.1q
- SSID-based VLAN assignment
- VLAN trunk on uplink Ethernet ports
- Management channel of the AP uplink port in tagged and untagged mode
- DHCP client, obtaining IP addresses through DHCP
- Tunnel data forwarding and direct data forwarding
- STA isolation in the same VLAN
- Access control lists (ACLs)
- Link Layer Discovery Protocol (LLDP)
- Uninterrupted service forwarding upon CAPWAP channel disconnection in Fit AP mode
- Unified authentication on the AC in Fit AP mode
- AC dual-link backup in Fit AP mode
- Network Address Translation (NAT) in Fat AP mode
- IPv6 in Fit AP mode

## 3.3 QoS Features

QoS features supported by the AP are as follows:

- Priority mapping and packet scheduling based on a Wi-Fi Multimedia (WMM) profile to implement priority-based data processing and forwarding
- WMM parameter management for each radio
- WMM power saving
- Priority mapping for upstream packets and flow-based mapping for downstream packets
- Queue mapping and scheduling
- User-based bandwidth limiting
- Adaptive bandwidth management (automatic bandwidth adjustment based on the user quantity and radio environment) to improve user experience

# 3.4 Security Features

Security features supported by the AP are as follows:

Open system authentication

- WEP authentication/encryption using a 64-bit, 128-bit, or 152-bit encryption key
- WPA/WPA2-PSK authentication and encryption (WPA/WPA2 personal edition)
- WPA/WPA2-802.1x authentication and encryption (WPA/WPA2 enterprise edition)
- WPA-WPA2 hybrid authentication
- WAPI authentication and encryption
- Wireless intrusion detection system (WIDS) and wireless intrusion prevention system (WIPS), including rogue device detection and countermeasure, attack detection and dynamic blacklist, and STA/AP blacklist and whitelist
- 802.1x authentication, MAC address authentication, and Portal authentication
- DHCP snooping
- Dynamic ARP Inspection (DAI)
- IP Source Guard (IPSG)

#### 3.5 Maintenance Features

Maintenance features supported by the AP are as follows:

- Unified management and maintenance on the AC in Fit AP mode
- Automatic login and configuration loading, and plug-and-play (PnP) in Fit AP mode
- WDS zero-configuration deployment in Fit AP mode
- Batch upgrade in Fit AP mode
- Telnet
- STelnet using SSH v2
- SFTP using SSH v2
- Local AP management through the serial interface
- Web local AP management through HTTP or HTTPS in Fat AP mode
- Real-time configuration monitoring and fast fault location using the NMS
- SNMP v1/v2/v3 in Fat AP mode
- System status alarm
- Network Time Protocol (NTP) in Fat AP mode

#### **3.6 BYOD**

MOTE

The AP supports bring your own device (BYOD) only in Fit AP mode.

BYOD features supported by the AP are as follows:

- Identifies the device type according to the organizationally unique identifier (OUI) in the MAC address.
- Identifies the device type according to the user agent (UA) information in an HTTP packet.
- Identifies the device type according to DHCP options.

• The RADIUS server delivers packet forwarding, security, and QoS policies according to the device type carried in the RADIUS authentication and accounting packets.

# 3.7 Locating Service



The AP supports the locating service only in Fit AP mode.

Locating service features supported by the AP are as follows:

- Locates tags manufactured by AeroScout or Ekahau.
- Locates Wi-Fi terminals.
- Works with eSight to locate rogue devices.

# 3.8 Spectrum Analysis

M NOTE

The AP supports spectrum analysis only in Fit AP mode.

Spectrum analysis features supported by the AP are as follows:

- Identifies interference sources such as baby monitors, Bluetooth devices, digital cordless phones (at 2.4 GHz frequency band only), wireless audio transmitters (at both the 2.4 GHz and 5 GHz frequency bands), wireless game controllers, and microwaves.
- Works with eSight to perform spectrum analysis on interference sources.

# 4 Product Features (in Cloud-based Management Mode)

The following table lists features supported by APs in cloud-based management mode.

Features	Description
WLAN Features	Compliance with IEEE     802.11a/b/g/n/ac/ac Wave 2
	Maximum rate of 2.33 Gbit/s
	Maximum ratio combining (MRC)
	Space time block code (STBC)
	Beamforming
	Low-density parity-check (LDPC)
	Maximum-likelihood detection (MLD)
	Frame aggregation, including A-MPDU (Tx/Rx) and A-MSDU (Rx only)
	802.11 dynamic frequency selection (DFS)
	Priority mapping and packet scheduling based on a Wi-Fi Multimedia (WMM) profile to implement priority-based data processing and forwarding
	WLAN channel management and channel rate adjustment
	NOTE
	For details about WLAN channel management, see the <i>Country Code &amp; Channel Compliance Table</i> .
	Service set identifier (SSID) hiding
	Signal sustain technology (SST)
	Unscheduled automatic power save delivery (U-APSD)
	Automatic login
Network Features	Compliance with IEEE 802.3u

Features	Description
	Auto-negotiation of the rate and duplex mode and automatic switchover between the Media Dependent Interface (MDI) and Media Dependent Interface Crossover (MDI-X)
	Compliance with IEEE 802.1q
	SSID-based VLAN assignment
	DHCP client, obtaining IP addresses through DHCP
	STA isolation in the same VLAN
	Access control lists (ACLs)
	Unified authentication on the Agile Controller
	Network Address Translation (NAT)
QoS Features	Priority mapping and packet scheduling based on a Wi-Fi Multimedia (WMM) profile to implement priority-based data processing and forwarding
	WMM parameter management for each radio
	WMM power saving
	Priority mapping for upstream packets and flow-based mapping for downstream packets
	Queue mapping and scheduling
	User-based bandwidth limiting
	Airtime scheduling
Security Features	Open system authentication
	• WEP authentication/encryption using a 64-bit, 128-bit, or 152-bit encryption key
	WPA2-PSK authentication and encryption (WPA2 personal edition)
	WPA2-802.1x authentication and encryption (WPA2 enterprise edition)
	802.1x authentication, MAC address authentication, and Portal authentication
	DHCP snooping
	Dynamic ARP Inspection (DAI)  The Grant (MRGG)
	IP Source Guard (IPSG)
Maintenance Features	Unified management and maintenance on the Agile Controller
	Automatic login and configuration loading, and plug-and-play (PnP)

Features	Description
	Batch upgrade
	Telnet
	STelnet using SSH v2
	SFTP using SSH v2
	Local AP management through the serial interface
	Web local AP management through HTTP or HTTPS
	Real-time configuration monitoring and fast fault location using the NMS
	System status alarm
	Network Time Protocol (NTP)

# 5 Technical Specifications

# **5.1 Basic Specifications**

Table 5-1 Basic specifications

Item		Description	
Technical specifications	Dimensions (H x W x D)	53 mm x 220 mm x 220 mm	
	Weight	<ul><li>AP6050DN: 1.20 kg</li><li>AP6150DN: 1.29 kg</li></ul>	
	System memory	512 MB DDR3L     4 MB NOR FLASH + 128 MB NAND FLASH	
Power specifications	Power input	<ul> <li>DC: 12 V ±10%</li> <li>PoE power supply: in compliance with IEEE 802.3at</li> </ul>	
	Maximum power consumption	22.9 W(excluding the output power of the USB port)  NOTE  The actual maximum power consumption depends on local laws and regulations.	
Environment specifications	Operating temperature	<ul> <li>-60 m to +1800 m: -10 ℃ to +50 ℃</li> <li>1800 m to 5000 m: Temperature decreases by 1 ℃ every time the altitude increases 300 m.</li> </ul>	
	Storage temperature	-40 ℃ to +70 ℃	
Operating humidity		5% to 95% (non-condensing)	
	IP rating	IP41	
	Atmospheric pressure	53 kPa to 106 kPa	

# **5.2 Radio Specifications**

Table 5-2 Radio specifications

Item	Description		
Antenna type	AP6050DN: built-in omnidirectional dual-band antenna AP6150DN: external omnidirectional dual-band antenna		
Antenna gain	AP6050DN:  • 2.4 GHz: 6 dBi(Typical)  • 5 GHz: 6 dBi(Typical)  AP6150DN:  • 2.4 GHz: 3.5 dBi(Typical)  • 5 GHz: 4 dBi(Typical)		
Maximum number of concurrent users	≤512		
Maximum number of VAPs for each radio	16		
Maximum transmit power	• 5 GHz: 25 dBr NOTE  The actual transmit		
Maximum number of non-overlap ping channels	2.4 GHz  • 802.11b/g  - 20 MHz: 3  • 802.11n  - 20 MHz: 3  - 40 MHz: 1	5 GHz  • 802.11a  - 20 MHz: 13  • 802.11n  - 20 MHz: 13  - 40 MHz: 6  • 802.11ac  - 20 MHz: 13  - 40 MHz: 3  - 40 MHz: 6  - 80 MHz: 3  - 160 MHz:	The table uses the number of non-overlapping channels supported by China as an example. The number of non-overlapping channels varies in different countries. For details, see the <i>Country Codes &amp; Channels Compliance</i> .  NOTICE  If the AP is delivered to the USA, pay attention to the following on channel and frequency band usage.  1. The country code of the AP is fixed.  2. High power radars working at frequencies in the range of 5.25 GHz to 5.35 GHz, 5.47 GHz to 5.6 GHz, and 5.65 GHz to 5.725 GHz can interfere with or even damage APs working at the same frequency.

Item	Description			
		1		
Channel rate supported	<ul> <li>802.11b: 1, 2, 5.5, and 11 Mbit/s</li> <li>802.11a/g: 6, 9, 12, 18, 24, 36, 48, and 54 Mbit/s</li> <li>802.11n: 6.5 to 600 Mbit/s</li> <li>802.11ac wave2: 6.5 to 1733.3 Mbit/s</li> </ul>			
Receiver sensitivity (Typical values)	2.4 GHz 802.11b  -102 dBm @ 1 Mbit/s  -100 dBm @ 2 Mbit/s  -98 dBm @ 5.5 Mbit/s  -95 dBm @ 11 Mbit/s	2.4 GHz 802.11g  -96 dBm @ 6 Mbit/s  -95 dBm @ 9 Mbit/s  -95 dBm @ 12 Mbit/s  -95 dBm @ 18 Mbit/s  -90 dBm @ 24 Mbit/s  -86 dBm @ 36 Mbit/s  -82 dBm @ 48 Mbit/s  -76 dBm @ 54 Mbit/s	2.4 GHz 802.11n (HT20)  - 96 dBm @ MCS0  - 93 dBm @ MCS1  - 92 dBm @ MCS2  - 87 dBm @ MCS3  - 85 dBm @ MCS4  - 81 dBm @ MCS5  - 79 dBm @ MCS6  - 77 dBm @ MCS7  - 94 dBm @ MCS7  - 94 dBm @ MCS9  - 90 dBm @ MCS10  - 85 dBm @ MCS10  - 85 dBm @ MCS11  - 83 dBm @ MCS12  - 79 dBm @ MCS12  - 79 dBm @ MCS13  - 77 dBm @ MCS14  - 75 dBm @ MCS15  - 92 dBm @ MCS16  - 89 dBm @ MCS17  - 88 dBm @ MCS17  - 88 dBm @	2.4 GHz 802.11n(HT40)  - 93 dBm @ MCS0  - 91 dBm @ MCS1  - 88 dBm @ MCS2  - 85 dBm @ MCS3  - 82 dBm @ MCS4  - 78 dBm @ MCS5  - 76 dBm @ MCS6  - 75 dBm @ MCS7  - 91 dBm @ MCS7  - 91 dBm @ MCS9  - 86 dBm @ MCS9  - 86 dBm @ MCS10  - 83 dBm @ MCS11  - 80 dBm @ MCS12  - 76 dBm @ MCS13  - 74 dBm @ MCS13  - 74 dBm @ MCS14  - 73 dBm @ MCS15  - 89 dBm @ MCS16  - 87 dBm @ MCS17  - 84 dBm @ MCS17

Item	Description			
	•		MCS18  - 83 dBm @ MCS19  - 81 dBm @ MCS20	MCS18  • -81 dBm @ MCS19  • -78 dBm @ MCS20
			<ul> <li>-77 dBm @ MCS21</li> <li>-75 dBm @ MCS22</li> <li>-73 dBm @</li> </ul>	<ul> <li>-74 dBm @ MCS21</li> <li>-72 dBm @ MCS22</li> <li>-71 dBm @</li> </ul>
			MCS23  • -90 dBm @ MCS24  • -87 dBm @ MCS25	MCS23  - 87 dBm @ MCS24  - 85 dBm @ MCS25
			• -86 dBm @ MCS26 • -81 dBm @ MCS27	• -82 dBm @ MCS26 • -79 dBm @ MCS27
			<ul> <li>-79 dBm @ MCS28</li> <li>-75 dBm @ MCS29</li> <li>-73 dBm @</li> </ul>	<ul> <li>-76 dBm @ MCS28</li> <li>-72 dBm @ MCS29</li> <li>-70 dBm @</li> </ul>
	5 CH-	5 CH-	MCS30 • -71 dBm @ MCS31	MCS30  - 69 dBm @ MCS31
	5 GHz	5 GHz	5 GHz	-
	802.11a • -94 dBm @ 6 Mbit/s	802.11n (HT20)  - 94 dBm @ MCS0	802.11n (HT40)  • -91 dBm @ MCS0	
	• -94 dBm @ 9 Mbit/s	• -92 dBm @ MCS1	• -89 dBm @ MCS1	
	<ul> <li>-93 dBm @</li> <li>12 Mbit/s</li> <li>-91 dBm @</li> </ul>	• -90 dBm @ MCS2 • -86 dBm @	• -87 dBm @ MCS2 • -84 dBm @	
	18 Mbit/s  -88 dBm @ 24 Mbit/s	MCS3  - 83 dBm @ MCS4	MCS3  - 81 dBm @ MCS4	
	• -84 dBm @ 36 Mbit/s	• -79 dBm @ MCS5	• -77 dBm @ MCS5	
	• -81 dBm @ 48 Mbit/s	• -78 dBm @ MCS6	• -75 dBm @ MCS6	
	• -74 dBm @ 54 Mbit/s	• -75 dBm @ MCS7	• -74 dBm @ MCS7	

Item	Description		
		• -92 dBm @ MCS8	• -89 dBm @ MCS8
		• -90 dBm @ MCS9	• -87 dBm @ MCS9
		• -88 dBm @ MCS10	• -85 dBm @ MCS10
		• -84 dBm @ MCS11	• -82 dBm @ MCS11
		• -81 dBm @ MCS12	• -79 dBm @ MCS12
		• -77 dBm @ MCS13	• -75 dBm @ MCS13
		• -76 dBm @ MCS14	• -73 dBm @ MCS14
		• -73 dBm @ MCS15	• -72 dBm @ MCS15
		• -90 dBm @ MCS16	• -87 dBm @ MCS16
		• -88 dBm @ MCS17	• -85 dBm @ MCS17
		• -86 dBm @ MCS18	• -83 dBm @ MCS18
		• -82 dBm @ MCS19	• -80 dBm @ MCS19
		• -79 dBm @ MCS20	• -77 dBm @ MCS20
		• -75 dBm @ MCS21	• -73 dBm @ MCS21
		• -74 dBm @ MCS22	• -71 dBm @ MCS22
		• -71 dBm @ MCS23	• -70 dBm @ MCS23
		• -88 dBm @ MCS24	• -85 dBm @ MCS24
		• -86 dBm @ MCS25	• -83 dBm @ MCS25
		• -84 dBm @ MCS26	• -81 dBm @ MCS26
		• -80 dBm @ MCS27	• -78 dBm @ MCS27
		• -77 dBm @ MCS28	• -75 dBm @ MCS28
		• -73 dBm @ MCS29	• -71 dBm @ MCS29
		• -72 dBm @ MCS30	• -69 dBm @ MCS30

Item	Description			
		• -69 dBm @ MCS31	• -68 dBm @ MCS31	
	5 GHz	5 GHz	5 GHz	5 GHz
	802.11ac (VHT20)	802.11ac (VHT40)	802.11ac (VHT80)	802.11ac (VHT160)
	• -94 dBm @ MCS0NSS1	• -91 dBm @ MCS0NSS1	• -87 dBm @ MCS0NSS1	• -85 dBm @ MCS0NSS1
	• -92 dBm @ MCS1NSS1	• -89 dBm @ MCS1NSS1	• -86 dBm @ MCS1NSS1	• -82 dBm @ MCS1NSS1
	• -89 dBm @ MCS2NSS1	• -87 dBm @ MCS2NSS1	• -84 dBm @ MCS2NSS1	• -79 dBm @ MCS2NSS1
	• -86 dBm @ MCS3NSS1	• -84 dBm @ MCS3NSS1	• -80 dBm @ MCS3NSS1	• -76 dBm @ MCS3NSS1
	• -83 dBm @ MCS4NSS1	• -81 dBm @ MCS4NSS1	• -77 dBm @ MCS4NSS1	• -73 dBm @ MCS4NSS1
	• -79 dBm @ MCS5NSS1	• -77 dBm @ MCS5NSS1	• -73 dBm @ MCS5NSS1	• -69 dBm @ MCS5NSS1
	• -78 dBm @ MCS6NSS1	• -75 dBm @ MCS6NSS1	• -71 dBm @ MCS6NSS1	• -67 dBm @ MCS6NSS1
	• -73 dBm @ MCS7NSS1	• -74 dBm @ MCS7NSS1	• -70 dBm @ MCS7NSS1	• -66 dBm @ MCS7NSS1
	• -72 dBm @ MCS8NSS1	• -70 dBm @ MCS8NSS1	• -66 dBm @ MCS8NSS1	• -61 dBm @ MCS8NSS1
	• -92 dBm @ MCS0NSS2	• -68 dBm @ MCS9NSS1	• -64 dBm @ MCS9NSS1	• -60 dBm @ MCS9NSS1
	• -90 dBm @ MCS1NSS2	• -89 dBm @ MCS0NSS2	• -85 dBm @ MCS0NSS2	• -83 dBm @ MCS0NSS2
	• -87 dBm @ MCS2NSS2	• -87 dBm @ MCS1NSS2	• -84 dBm @ MCS1NSS2	• -80 dBm @ MCS1NSS2
	• -84 dBm @ MCS3NSS2	• -85 dBm @ MCS2NSS2	• -82 dBm @ MCS2NSS2	• -77 dBm @ MCS2NSS2
	• -81 dBm @ MCS4NSS2	• -82 dBm @ MCS3NSS2	• -78 dBm @ MCS3NSS2	• -74 dBm @ MCS3NSS2
	• -77 dBm @ MCS5NSS2	• -79 dBm @ MCS4NSS2	• -75 dBm @ MCS4NSS2	• -71 dBm @ MCS4NSS2
	• -76 dBm @ MCS6NSS2	• -75 dBm @ MCS5NSS2	• -71 dBm @ MCS5NSS2	• -67 dBm @ MCS5NSS2
	• -71 dBm @ MCS7NSS2	• -73 dBm @ MCS6NSS2	• -69 dBm @ MCS6NSS2	• -65 dBm @ MCS6NSS2
	• -70 dBm @ MCS8NSS2	• -72 dBm @ MCS7NSS2	• -68 dBm @ MCS7NSS2	• -64 dBm @ MCS7NSS2
	• -90 dBm @ MCS0NSS3	• -68 dBm @ MCS8NSS2	• -64 dBm @ MCS8NSS2	• -59 dBm @ MCS8NSS2
	• -88 dBm @ MCS1NSS3	• -66 dBm @ MCS9NSS2	• -62 dBm @ MCS9NSS2	• -58 dBm @ MCS9NSS2

Item	Description		
	• -85 dBm @ MCS2NSS3	• -87 dBm @ MCS0NSS3	• -83 dBm @ MCS0NSS3
	• -82 dBm @ MCS3NSS3	• -85 dBm @ MCS1NSS3	• -82 dBm @ MCS1NSS3
	• -79 dBm @ MCS4NSS3	• -83 dBm @ MCS2NSS3	• -80 dBm @ MCS2NSS3
	• -75 dBm @ MCS5NSS3	• -80 dBm @ MCS3NSS3	• -76 dBm @ MCS3NSS3
	• -74 dBm @ MCS6NSS3	• -77 dBm @ MCS4NSS3	• -73 dBm @ MCS4NSS3
	• -69 dBm @ MCS7NSS3	• -73 dBm @ MCS5NSS3	• -69 dBm @ MCS5NSS3
	• -68 dBm @ MCS8NSS3	• -71 dBm @ MCS6NSS3	• -66 dBm @ MCS7NSS3
	• -66 dBm @ MCS9NSS3	• -70 dBm @ MCS7NSS3	• -62 dBm @ MCS8NSS3
	• -88 dBm @ MCS0NSS4	• -66 dBm @ MCS8NSS3	• -60 dBm @ MCS9NSS3
	• -86 dBm @ MCS1NSS4	• -64 dBm @ MCS9NSS3	• -81 dBm @ MCS0NSS4
	• -83 dBm @ MCS2NSS4	• -85 dBm @ MCS0NSS4	• -80 dBm @ MCS1NSS4
	• -80 dBm @ MCS3NSS4	• -83 dBm @ MCS1NSS4	• -78 dBm @ MCS2NSS4
	• -77 dBm @ MCS4NSS4	• -81 dBm @ MCS2NSS4	• -74 dBm @ MCS3NSS4
	• -73 dBm @ MCS5NSS4	• -78 dBm @ MCS3NSS4	• -71 dBm @ MCS4NSS4
	• -72 dBm @ MCS6NSS4	• -75 dBm @ MCS4NSS4	• -67 dBm @ MCS5NSS4
	• -67 dBm @ MCS7NSS4	• -71 dBm @ MCS5NSS4	• -65 dBm @ MCS6NSS4
	• -66 dBm @ MCS8NSS4	• -69 dBm @ MCS6NSS4	• -64 dBm @ MCS7NSS4
		• -68 dBm @ MCS7NSS4	• -60 dBm @ MCS8NSS4
		• -64 dBm @ MCS8NSS4	• -58 dBm @ MCS9NSS4
		• -62 dBm @ MCS9NSS4	

# 5.3 Standards Compliance

#### **Safety Standards**

- UL 60950-1
- CAN/CSA 22.2 No.60950-1
- IEC 60950-1
- EN 60950-1
- GB 4943

#### **Radio Standards**

- ETSI EN 300 328
- ETSI EN 301 893
- FCC Part 15C: 15.247
- FCC Part 15C: 15.407
- RSS-210
- AS/NZS 4268

#### **EMC Standards**

- EN 301 489-1
- EN 301 489–17
- ETSI EN 60601-1-2
- FCC Part 15
- ICES-003
- YD/T 1312.2-2004
- ITU k.20
- GB 9254
- GB 17625.1
- AS/NZS CISPR22
- EN 55022
- EN 55024
- CISPR 22
- CISPR 24
- IEC61000-4-6
- IEC61000-4-2

#### **IEEE Standards**

- IEEE 802.11a/b/g
- IEEE 802.11n
- IEEE 802.11ac
- IEEE 802.11h
- IEEE 802.11d

• IEEE 802.11e

#### **Security Standards**

- 802.11i, Wi-Fi Protected Access 2 (WPA2), and WPA
- 802.1X
- Advanced Encryption Standards (AES) and Temporal Key Integrity Protocol (TKIP)
- EAP Type (s)

#### **EMF**

- CENELEC EN 62311
- CENELEC EN 50385
- OET65
- RSS-102
- FCC Part1&2
- FCC KDB series

#### **RoHS**

• Directive 2002/95/EC & 2011/65/EU

#### Reach

• Regulation 1907/2006/EC

#### WEEE

• Directive 2002/96/EC & 2012/19/EU

#### **FCC Statement**

- This equipment has been tested and found to comply with the limits for a Class B digital device, pursuant to part 15 of the FCC Rules. These limits are designed to provide reasonable protection against harmful interference in a residential installation. This equipment generates, uses and can radiate radio frequency energy and, if not installed and used in accordance with the instructions, may cause harmful interference to radio communications. However, there is no guarantee that interference will not occur in a particular installation. If this equipment does cause harmful interference to radio or television reception, which can be determined by turning the equipment off and on, the user is encouraged to try to correct the interference by one or more of the following measures:
  - —Reorient or relocate the receiving antenna.
  - —Increase the separation between the equipment and receiver.
  - —Connect the equipment into an outlet on a circuit different from that to which the receiver is connected.
  - —Consult the dealer or an experienced radio/TV technician for help.

#### **FCC Radiation Exposure Statement**

 This device complies with FCC radiation exposure limits set forth for an uncontrolled environment and it also complies with Part 15 of the FCC RF Rules. This equipment must be installed and operated in accordance with provided instructions and the antenna(s) used for this transmitter must be installed to provide a separation distance of at least 25 cm from all persons and must not be co-located or operating in conjunction with any other antenna or transmitter. End-users and installers must be provide with antenna installation instructions and consider removing the no-collocation statement.

This device complies with Part 15 of the FCC Rules. Operation is subject to the following two conditions: (1) this device may not cause harmful interference, and (2) this device must accept any interference received, including interference that may cause undesired operation.

#### Caution!

• Any changes or modifications not expressly approved by the party responsible for compliance could void the user's authority to operate the equipment.